




mDIN5-F-F-V1A

1. Description:

mDIN5-F-F-V1A is a simple mini Din 5 Female to Female pass-through adapter breakout board. It brings all 5 pins of two mini Din 5 Female connectors to screw terminal blocks and headers for easy testing, prototyping and breadboard connection. All 5 pins of a Female connector directly connect to another Female connector. User can also use the two 5 pins headers on both sides of the breakout board to connect to breadboard or prototype PCB.



2. Features:

- All 6 pins (including shield) of two mini Din 5 Female connectors brought out to headers and screw terminal blocks
- All 5 pins of a mini Din 5 Female connector directly connect to another mini Din 5 Female connector.
- Various connecting method chosen by users.
- 4 mounting holes with 2mm diameter hole size
- 1.00"(25.5mm)X1.18"(30mm) board dimensions




Figure 1: Parts inside the kit (Note: the module is not assembled, user can decide which connector to use on the module.)

3. Parts:

- 1) 1pc X mDIN-F-F-V1A PCB
- 2) 2pc X mini Din 5 Female Connector
- 3) 2pc X 5pin 0.1"(2.55mm) spacing terminal block
- 4) 1pc X 10pin 0.1"(2.55mm) header




Figure 2: Example of connecting the mDIN5-F-F-V1A on a proto PCB (Note: This picture only shows the pins spacing, actual use may not be used on a breadboard)






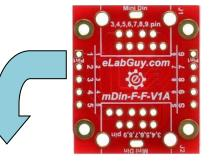


Figure 3: mDIN5-F-F-V1A with headers



Figure 5: mDIN5-F-F-V1A with terminal blocks





Mini Din 5 Female Connector	mDin-F-BO-V1A PCB
1	8
2	1
3	3
4	4
5	2

Figure 4: Mini Din 5 Female connector to mDin-F-F-V1A PCB pinout matching table

Related products from eLabGuy:

